

Ļ

Washington's Consolidated Technology Services Agency

IPv6 Addressing

Tech Talk



Introduction to IPv6 Addressing and the basics

What is IPv6 Addressing



IPv6 is the successor to the first address format of the internet, IPv4. Now the question arises "Was there an IPv5 address version?" the answer is yes. It was originally designed to be a streaming protocol but never made it out of its second version draft.

So it was never officially / formally adopted as a standard addressing protocol.

Current Percentage of IPv6 Usage

Google IPv6 usage by percentage world wide is roughly 20%-22%. The U.S. is currently about 32%-35%

Current IP Addressing IPv4 and the new version IPv6

IPv4 Deployed 1981 Address Size: 32-bit number

Address Format Dotted Decimal Notation: 192.168.252.0/24

Prefix Notation: 192.168.252.0/24

Number of Address: 2³²= ~4,294,967,296 IPv6 Deployed 1999 Address Size: 128-bit number

Address Format Hexadecimal Notation: 3FFE:F200:0234:AB00:0123:4567:8901:ABCD

> Prefix Notation: 3FFE:F200:0234::/48

Number of Address: 2¹²⁸= ~340 undecillion,282 decillion,366 nonillion,920 octillion, 938 septillion,463 sextillion,463 quintillion,374 quadrillion, 607 trillion,431 billion,768 million,211 thousand,456







IETF - RFC 2460 IPv6 Provides Expanded IP Address Space 2128 = 340,282,366,920,938,463,463,374,607,431,768,211,456 *(THREE HUNDRED FORTY UNDECILLION Addresses)* 3.4 x 1038

THIS IS THE EQUIVALENT TO THE NUMBER OF GRAINS OF SAND ON THE PLANET EARTH

BUT IPV6 IS MORE THAN EXPANDED ADDRESS SPACE:

-AN OPPORTUNITY TO RE-ENGINEER IPv4

* IMPROVED SUPPORT FOR MULTICASTING, SECURITY, & MOBILE APS

- MULTIPLE ADDRESSES PER INTERFACE
- HOST AUTO-CONFIGURATION CAPABILITY
- ♦ SECURITY INCORPORATED IN THE IPV6 PROTOCOL
- MTU DISCOVERY INCORPORATED IN THE IPV6 PROTOCOL
 - *** TRAFFIC ENGINEERING PROVISIONS INCORPORATE**



The rules of IPv6 address format

ADDRESS FORMAT



Is made up of 8 groups (Quartets) Each group has 4 hexadecimal Numbers Total of 32 hexadecimal numbers Each Group has a 16 bit value- i.e. 16x8=128 Each IP address is 128 bits in length Each quartet is separated by colon (:) Each quartet is also known as a NIBBLE example 2021:0000:0000:1234:0ce0:0000:1fd0:0056 **Network Portion** Host Portion 2021 1234 0000 1fd0 0056 0000 0000 0ce0

16 bits 16 bits

16 bits

16 bits

16 bits

16 bits

16 bits

16 bits



THE IPV6 ADDRESS FORMAT

128-BIT ADDRESS BINARY FORMAT:

SUBDIVIDE INTO EIGHT (8) 16-BIT GROUPS:

CONVERT EACH 16-BIT GROUP TO HEXADECIMAL:

(SEPARATE WITH A COLON)

2607:B800:OFAA:0003:2195:9887:BC48:28F1 2607:B800:FAA:3:2195:9887:BC48:28F1

Hex	Hex Binary		Binary		
0	0000	8	1000		
1	0001	9	1001		
2	0010	A	1010		
3	0011	В	1011		
4	0100	C	1100		
5	0101	D	1101		
6	0110	E	1110		
7	0111	F	1111		



Remove the leading zeros to simplify it:

2001:DB8::2AA:FF:FE28:9C5A (4



Two Rules for Compressing IPv6 Addresses Rule 1: Omitting Leading 0s

Only leading 0s can be excluded, trailing 0s must be included. Or leads to ambiguity...

? 2001 : 0DB8 : ab (1234 : 5678: 9abcd: ef12: 3456

2001 : 0DB8 : 00ab : 1234 : 5678: 9abcd: ef12: 3456 2001 : 0DB8 : ab00 : 1234 : 5678: 9abcd: ef12: 3456 2001 : 0DB8 : 0ab0 : 1234 : 5678: 9abcd: ef12: 3456

Rule 2: Double Colon :: Choices

Only a single contiguous string of all-zero segments can be represented with a double colon.

Although the rule states that both of these are correct...



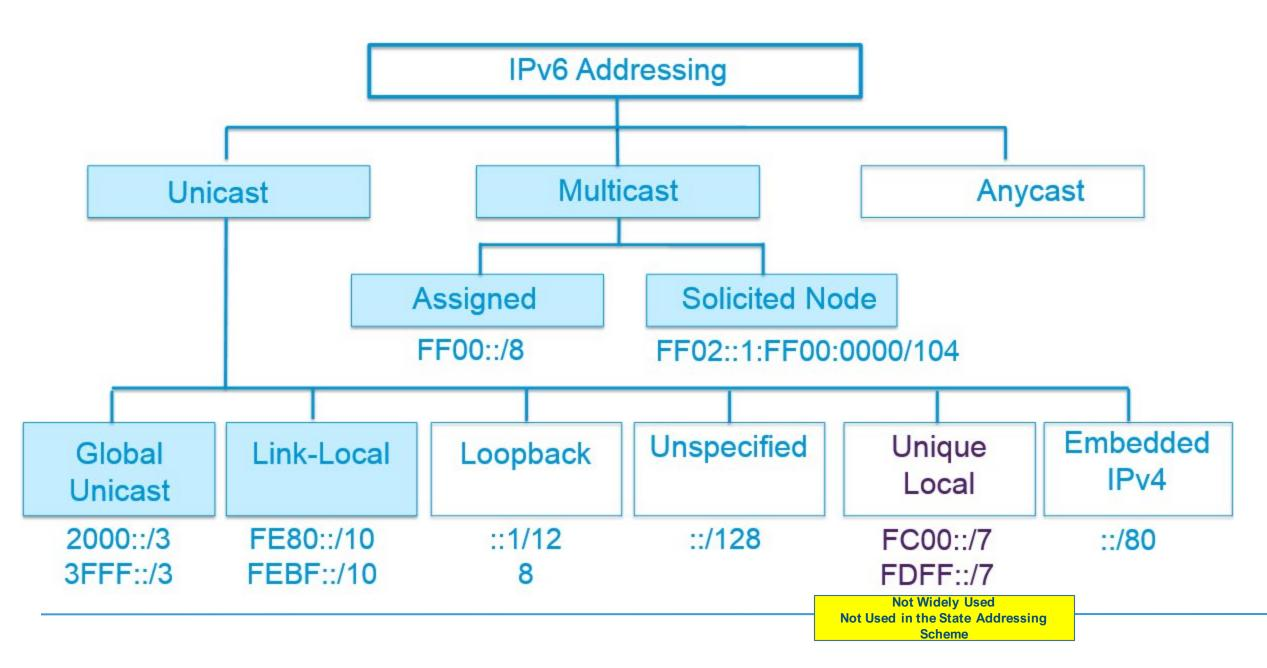
... RFC 5952 states that the longest string of zeroes must be replaced with the :: and if they are equal then the first string of 0's should use the :: representation.

Maximum reduction of the address is known as the "compressed" format.



IPv6 Addressing Types







Some Types of IPv6 Addresses and Their First Hex Digit(s)

Address Type	First Hex Digits
Global Unicast	2 or 3 (originally); all not otherwise reserved (today)
Unique Local	FD- Most closely related to Private Addressing in IPv4
Multicast	FF
Link Local	FE80- Most closely related to APIPA in IPv4

IPv6 Address Types

Address Type	Description	Topology		
Unicast	 <i>"One to One"</i> An address destined for a single interface. A packet sent to a unicast address is delivered to the interface identified by that address. 			
Multicast	 "One to Many" An address for a set of interfaces (typically belonging to different nodes). A packet sent to a multicast address will be delivered to all interfaces identified by that address. 			
Anycast	 "One to Nearest" (Allocated from Unicast) An address for a set of interfaces. In most cases these interfaces belong to different nodes. created "automatically" when a single unicast address is assigned to more than one interface. A packet sent to an anycast address is delivered to the closest interface as determined by the IGP. 			

Multiple Addresses on a Single Interface

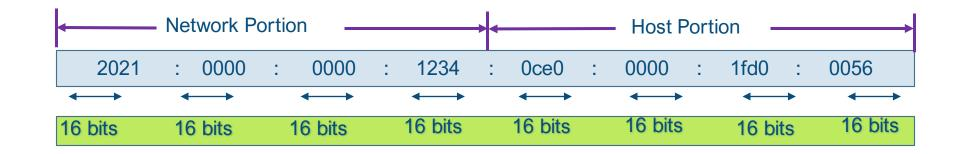
Ę



Unicast and Anycast addresses are routinely comprised of two logical parts:

- 1. 64-bit network prefix address this is used for routing purposes
- 2. 64-bit interface identifier this is used to identify a host device's network interface

bits	48 (or more)	16 (or fewer)	64
field	routing prefix	subnet id	interface identifier



Key IPv6 Local-Scope Multicast Addresses



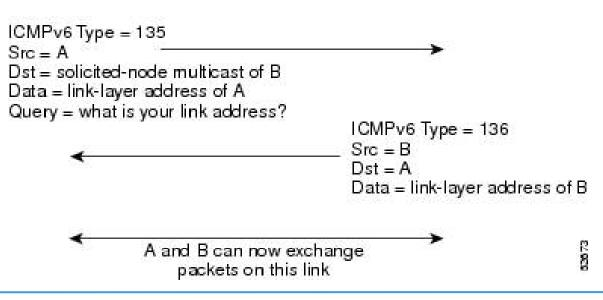
Short Name	Multicast Address	Meaning	IPv4 Equivalent	
All-nodes	FF02::1	All-nodes (all interfaces that use IPv6 that are on the link)	A subnet broadcast address	
All-routers	FF02::2	All-routers (all IPv6 router interfaces on the link)	None	
All-OSPF, All-OSPF-DR	FF02::5, FF02::6	All OSPF Routers and all OSPF designated routers, respectively	224.0.0.5, 224.0.0.6	
EIGRPv6 Routers	FF02::A	All routers using EIGRP for IPv6 (EIGRPv6)	224.0.0.10	

IPv6 Neighbor Solicitation Message



The value of 135 in the Type field of the ICMP packet header identifies a neighbor solicitation message. These messages are sent on the local link when a node wants to determine the link-layer address of another node on the same local link.





IPv6 Router Advertisement Message



1/10/20

Router advertisement (RA) messages have a value of 134 in the Type field of the ICMP packet header. They are periodically sent out each configured interface of an IPv6 router. For stateless autoconfiguration to work properly, the advertised prefix length in RA messages must always be 64 bits.




Router advertisement packet definitions: ICMPv6 Type = 134 Src = router link-local address Dst = all-nodes multicast address Data = options, prefix, lifetime, autoconfig flag



Ipv6 Washington State Allocation Strategy

IPv6 Breakdown and Allocation Example Nibble Boundary's are important





IPv6 Breakdown and WaTech State Allocation

36 (268,435,456 networks /64) Allocated to each agency. Nibble Boundary

 37 (134,217,728 networks /64) 38 (67,108,864 networks /64) 39 (33,554,432 networks /64) 40 (16,777,216 networks /64) 41 (8,388,608 networks /64) 42 (4,194,304 networks /64) 43 (2,097,152 networks /64) 	Washington's Consolidated Technology Services Agency
44 (1,048,576 networks /64) Nibble Boundary 45 (524,288 networks /64)	
46 (262,144 networks /64)	
47 (131,072 networks /64)	
	<mark>/ork Watech will accept from any state agency.</mark> Nibble Boundary
49 (32,768 networks /64)	
50 (16,384 networks /64)	***48 is the industry standard and is the smallest address size accepted on the internet (WWW).
51 (8,192 networks /64)	
52 (4,096 networks /64) Nibble Boundary	http://testmyipv6.com/ipv6_subnet_calc.html
53 (2,048 networks /64)	
54 (1,024 networks /64)	
55 (512 networks /64)	
56 (256 networks /64) Nibble Boundary 57 (128 networks /64)	
58 (64 networks /64)	
59 (32 networks /64)	
60 (16 networks /64) Nibble Boundary	
61 (8 networks /64)	
62 (4 networks /64)	
63 (2 networks /64)	
64 (host addresses 18,446,744,073,709,551,616)	This is the address space issued to agencies from WaTech. Nibble Boundary

VaTech

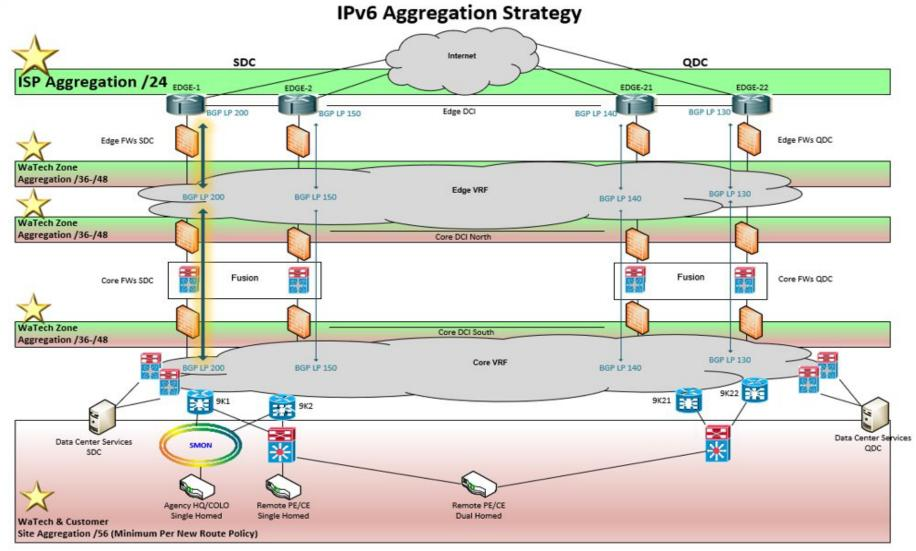
Subnetting Options

-



/28 0 Nibble	/32 1 Nibble	/36 2 Nibbles	/40 3 Nibbles	/44 4 Nibbles	/48 5 Nibbles	/52 6 Nibbles	/56 7 Nibbles	/60 8 Nibbles	/64 9 Nibbles
/28 - 1 Subnet									
/32 - 16 Subnets	/32 - 1 Subnet								
/36 - 256 Subnets	/36 - 16 Subnets	/36 - 1 Subnet							
/40 - 4096 Subnets	/40 - 256 Subnets	/40 - 16 Subnets	/40 - 1 Subnet						
/44 - 65,536 Subnets	/44 - 4096 Subnets	/44 - 256 Subnets	/44 - 16 Subnets	/44 - 1 Subnet					
/48 - 1,048,576 Subnets	/48 - 65,536 Subnets	/48 - 4096 Subnets	/48 - 256 Subnets	/48 - 16 Subnets	/48 - 1 Subnet				
/52 - 16,777,216 Subnets	/52 - 1,048,576 Subnets	/52 - 65,536 Subnets	/52 - 4,096 Subnets	/52 - 256 Subnets	/52 - 16 Subnets	/52 - 1 Subnet			
/56 - 268,435,456 Subnets	/56 - 16,777,216 Subnets	/56 - 1,048,576 Subnets	/56 - 65,536 Subnets	/56 - 4,096 Subnets	/56 - 256 Subnets	/56 - 16 Subnets	/56 - 1 Subnet		
/60 - 4,294,967,296 Subnets	/60 - 268,435,456 Subnets	/60 - 16,777,216 Subnets	/60 - 1,048,576 Subnets	/60 - 65,536 Subnets	/60 - 4,096 Subnets	/60 - 256 Subnets	/60 - 16 Subnets	/60 - 1 Subnet	
/64 - 68,719,476,736 Subnets	/64 - 4,294,967,296 Subnets	/64 - 268,435,456 Subnets	/64 - 16,777,216 Subnets	/64 - 1,048,576 Subnets	/64 - 65,536 Subnets	/64 - 4,096 Subnets	/64 - 256 Subnets	/64 - 16 Subnets	/64 - 1 Subnet





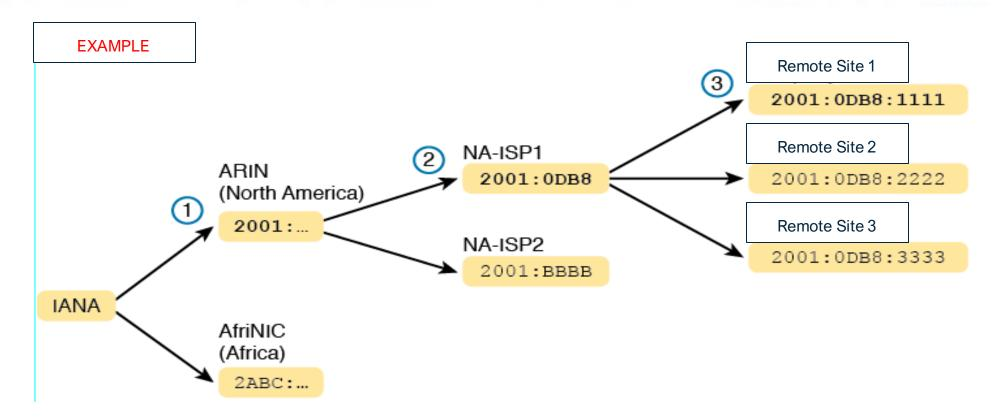
Ę



IPv6 Address Application Example

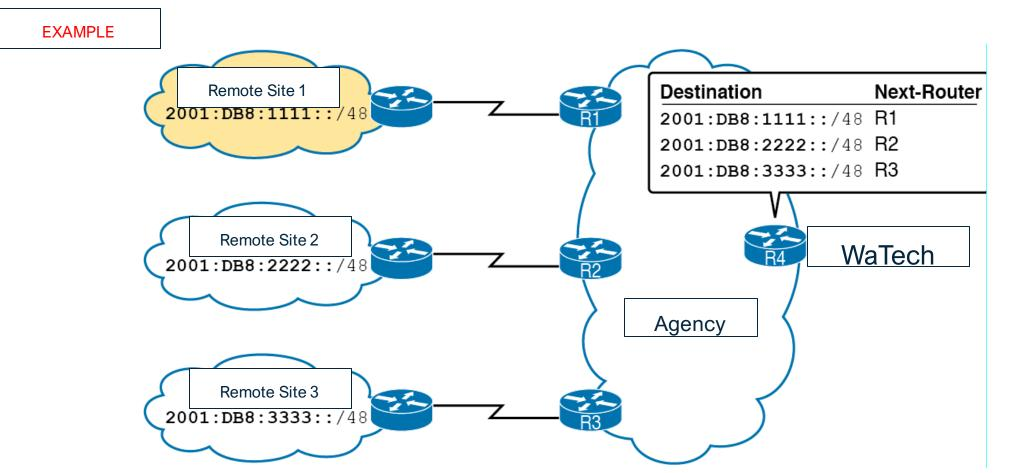
Prefix Assignment with IANA, RIRs, and ISPs





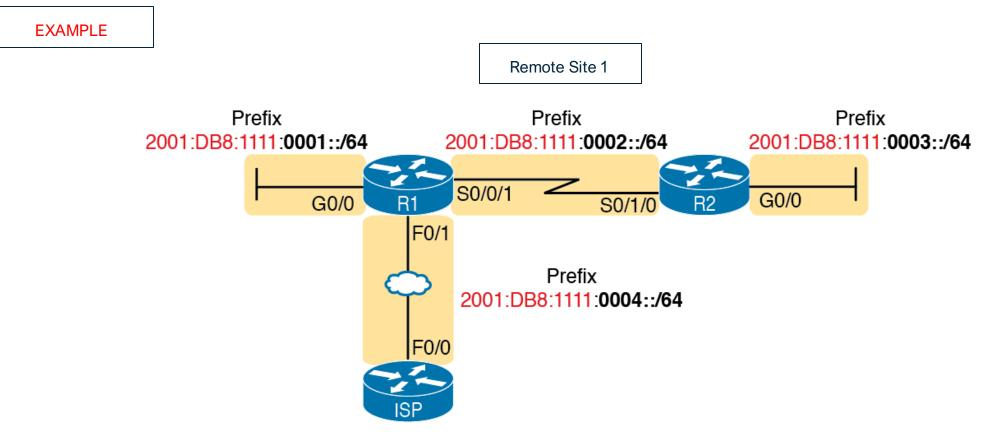
Three Global Routing Prefixes, with One Route per Prefix





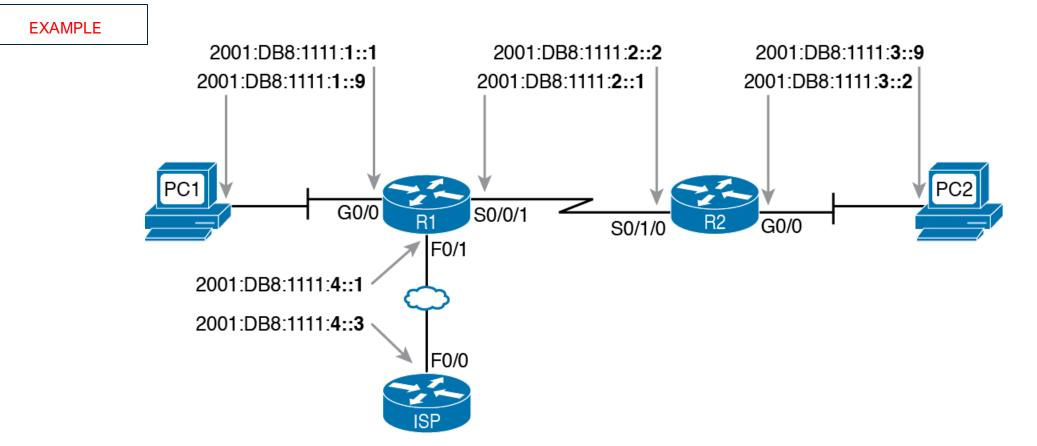


Subnets in Remote Site 1, with Global Routing Prefix of 2001:0DB8:1111::/48





Example Static IPv6 Addresses Based on the Subnet Design





IPv6 SLAAC (State-Less IP Address Auto-Configuration)

IPv6 SLAAC Defined



- **IPv6 was intentionally designed to allow StateLess IP Address Auto-Configuration (SLAAC).
 - When stateless auto-configuration is deployed, the host essentially grabs its own IP address with no need for an additional protocol like DHCP.
- With SLAAC, the IPv6 network listens for a Router Advertisement (RA) from the host and then assigns a 64-bit prefix.
- The last 64 bits of the address are derived in a process in which the host device essentially self-determines its address. (This is EUI-64 being implemented).

** Note: SLAAC will not be used at this time on the State Core Networks as they are mixed addressing environments and SLAAC requires an IPv6 exclusive Domain Forest.

EUI 64 Requirements



How does EUI 64 work and what are the IPv6 address allocation requirements? /64 is the allocation requirement as this provides half of the address needed. Inserting FF:FE in the 48 bit MAC address of the object completes the 64 bit requirement. Combine the two 64 bit segments and there is now a 128 bit IPv6 address unique to the device the MAC came from.

Example MAC Address

3A-34-52-C4-69-B8

Organizationally Unique Identifier

(OUI)

Network Interface Controller

(NIC)

	C) 8	3 1	62	4 3	2 4	0 4	8
	bit IEEE 02 MAC	39	A7	94	07	СВ	D0	
	Address	00111001	10100111	10010100	00000111	11001011	11010000	
This is how SLACC without DCHP works. Uses a random generated 64 bit alpha- numeric number combined with the EUI 64. Creates a 128 bit IPv6 address.				entifier	••••			
() 4	B 1	62	4 3	2 4	0 4	8 5	6 <mark>64</mark>
1. Split MAC Address	00111001	10100111	10010100	1P	G	00000111	11001011	11010000
2. Add "FFFE" Bit Pattern To Middle 16 Bits	00111001	10100111	10010100	11111111	11111110	00000111	11001011	11010000
3. Change Bit 7 To "1"	001110 <mark>1</mark> 1	10100111	10010100	11111111	11111110	00000111	11001011	11010000
Modified EUI-64 Identifier In Hexadecimal Notation	3B	A7	94	FF	FE	07	СВ	D0
IPv6 Identifier In Colon Hexadecimal Notation	3BA7:94FF:FE07:CBD0							

64-Bit IPv6 Modified EUI-64 Interface Identifier

DHCPv6 vs. SLAAC



- If you're running a dual-stack environment, with both IPv4 and IPv6, then it probably makes sense to use DHCP and DHCPv6. This gives you the most consistency and control over your environment.
- If you have moved to an all-IPv6 network and you have no restrictions on who can join the network, then SLAAC is the best option.
- Another way of looking at it is that SLAAC is a more lightweight protocol. It allows hosts to join the network on their own, but it doesn't provide the management layer and auditing capabilities that DHCPv6 offers.
- **** Dual Stack IPv4 and IPv6 is the WaTech standard for

WaTech Policy on Routing IPv6 Addresses Policy 185



Policy 185- DEFINITIONS

Enterprise Service: An enterprise service is a service that all state government agencies with a certain business need or process are required to use, unless they have received a waiver as described in the Waivers and Appeals section below. Agencies must not adopt a similar service unless they have this waiver.

Types: Enterprise Services can support common administrative business processes such as accounting, payroll, etc., or they can include Information Technology applications or services commonly used by agencies.

Criteria to Establish an Enterprise Service: The following criteria must be satisfied to establish an Enterprise

Service: There is a need to collect standard data across agencies, and/or It is feasible to define and develop a standard business process across state government agencies



WaTech Policy on Routing IPv6 Addresses Policy 185.20

Technology Standard: 185.20

Name of Enterprise Service: Internet Protocol (IP) Address Management

The business processes associated with Internet Protocol (IP) Address Management have been designated as an enterprise service:

- Develop and maintain statewide IP addressing schema and supporting plan
- Acquire address ranges from ARIN in support of that statewide plan (appropriate numbers and classes of addresses)
- Create standards and protocols for use of addresses or ranges of addresses
- Identify blocks of address ranges to be assigned to specific agencies.

IP Address Management enterprise service designation would not include any assignment of addresses allotted to an agency.

This enterprise service designation DOES NOT apply to the K-20 Network.

For questions about this enterprise service or to request a waiver, please contact the OCIO Policy & Waiver Mailbox.

APPROVAL DATE: June 20, 2017

APPROVED BY: CIO Michael Cockrill

WaTech Policy on Routing IPv6 Addresses



***WaTech will only route the IPv6 addresses that have been allocated to the agency from WaTech Enterprise Services.

WaTech EDN provisioning will assist agencies that have not received their allocation.

Peering process requires a ticket sent to NCE initially to begin the onboarding process for agencies.

Configuring your internal LAN for IPv6 infrastructure: Here are the recommended approved Vendors to assist you- WWT, Presidio, NASPO



Questions ?